Fill out the online application in a few easy steps

Center for Economic Research and Graduate Education – Economics Institute Founded in 1991 in Prague



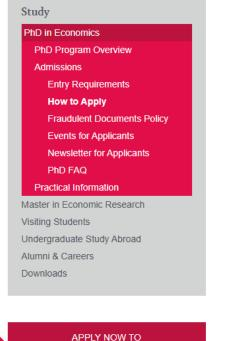
HOW TO START YOUR APPLICATION





About Study Research People Outreach Resources News & Events Q O- CZ

Home > Study > PhD in Economics > Admissions > How to Apply



APPLY NOW TO PhD in Economics

PhD in Economics (+420) 224 005 161 phd@cerge-ei.cz

How to Apply



1) Online Application Form

$\downarrow \downarrow \downarrow$ STEP-BY-STEP APPLICATION MANUAL $\downarrow \downarrow \downarrow$ See how to fill out the online application in a few easy steps

2) Curriculum vitae

Up-to-date information relevant to the application and program, approx. 1-2 pages

3) Statement of motivation

A statement in English describing your academic and research background, your interests and career goals, and how the program at CERGE-EI will help you meet your objectives. The length of the statement **cannot exceed 4,000 characters**. Please see the **Statement of Motivation Guidelines**

4) Copies of your Bachelor and Master diplomas and the diplomas supplements/complete transcripts with certified translations into English if needed (if the original document is in another language)

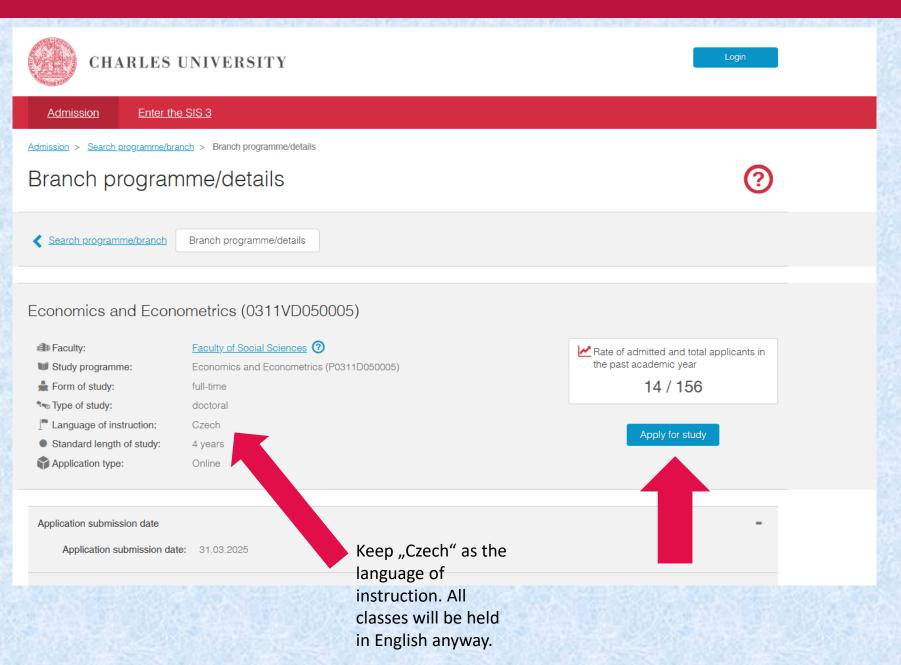
For PhD in Economics: You need to submit your copies of BA and MA diploma and the diploma supplement/complete transcript(s). If you are still studying and/or have not received your MA diploma yet, you need to submit <u>an official</u> confirmation of study from the university with the expected date of finishing your studies/ an official confirmation of study. completion from the university (+ when you will receive your documents) and your most up-to-date transcript(s). of grades.



- The following materials are required for an application to be processed. All materials must be submitted in English or accompanied by an English translation.
- Please note that at this stage, you <u>do not need to choose your</u> <u>supervisor or submit a research proposal</u>. It is therefore not necessary to contact our faculty members prior to applying.

HOW TO START YOUR APPLICATION



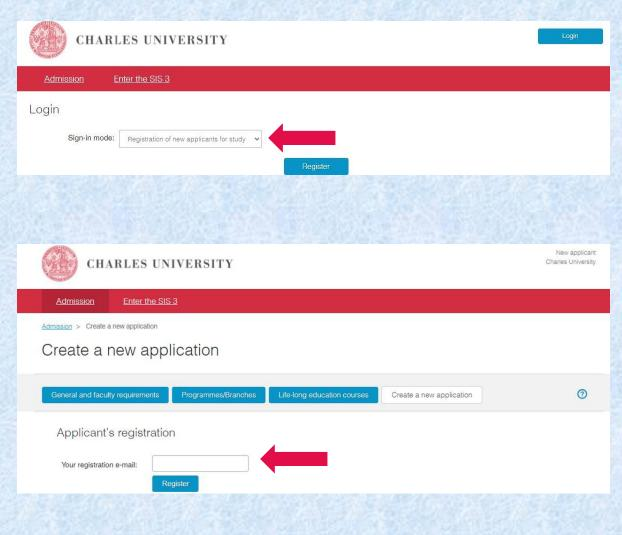


REGISTRATION



STEP ONE: REGISTRATION

- First, register and create a profile in the application portal.
- You need a valid email address where the system will send a verification code.
- 1. Click on the "Create a new application" button.
- 2. Select "Registration of new applicants for study" in the field "Sign-in Mode" and hit the "Register,, button.
- 3. Enter your email address and hit the "Register, button.



REGISTRATION

- An email will be sent to the registered email address with a verification link.
- If you do not receive the verification email, you can generate it yourself by clicking on the "Send again" highlighted text.

CHA	ARLES UNIVERSITY	New applican Charles University
Admission	Enter the SIS 3	
mission > Create	a new application	
reate a	new application	
General and facu	Ity requirements Programmes/Branches Life-long education courses	Create a new application
0		
An email wa system (tog	as sent to your email adress sakul79@gmail.com . This email contains link to website gether with registration email as an user name).	
An email wa system (tog It may take If the link do		again.



REGISTRATION

- The verification link in the email will direct you to a new page, where you will be asked to create a password for the Charles University online applications.
- Set up your password and click the "Save" button.

CHARLES	UNIVERSITY			New applicant Charles University
Admission Enter t	he SIS 3			
Admission > Create a new applicat	tion			
Create a new a	pplication			
General and faculty requireme	ents Frogrammes/Branches	Life-long education courses	Create a new application	0
Password cannot contain	in a space at the beginning and/or end	d.		
Password setup				
Your registration e-mail:	fsvapplicant@gmail.com			
* Password:	•••••			
* Confirm password:	*****			
	Save			



FILL IN THE BASIC PERSONAL DATA

- Fill in the basic personal data that will allow the system to uniquely identify you when you log in again in the future, and click the "Continue" button.
- If you had ever studied at a Czech university before or stayed in Czechia for an extended period and have been assigned a Czech personal identification number, so-called rodné číslo (RČ), you will need to select the appropriate box.

CHARLES UN	NIVERSITY			New applicant Charles University
Admission Enter the SI	<u>S 3</u>			
Admission > Create a new application				
Create a new app	lication			
General and faculty requirements	Programmes/Branches	Life-long education courses	Create a new application	0
Data			Create a new application	
* Citizenship:		~		
* Date of birth (dd.mm.yyyy):				
* Sex:) male			
	female			
	Continue			



CREATE A NEW APPLICATION!

- First, choose to "Apply for study". This option refers to a degree program, while "Study stay" refers to a short-term Exchange program.
- Now you can create a new application. Select the Faculty (Faculty of Social Sciences) Language of instruction (Czech), form and type of study (Master or PhD), and the specific study program. By hitting the "Create" button, you will create an application.
- Once you are registered, you can access your account via "Login by registration email." If you have already studied at FSV UK, you can "Login with CAS login/ username" using your login/ID number and password from your previous studies.



Admission Enter the SIS 3	
Admission > Create a new application	
Create a new application	
General and faculty requirements Search pro	gramme/branch Create a new application
Ochoose the faculty, language of instruction, ty	ype, form, and branch of study, to apply for. Consult the menu above for detailed information on programmes.
Faculty:	Faculty of Social Sciences Change
Language of instruction:	Czech Change
Form and type of study:	full-time, doctoral Change
Study programme/branch:	Ekonomie a ekonometrie DP_EE (P0311D050005)
	Create
back to top printer format	SIS π, module Admission [prijimacky] version 524 - Tuesday 3rd December 2024, 10th learning week (even



FILL OUT THE APPLICATION FORM



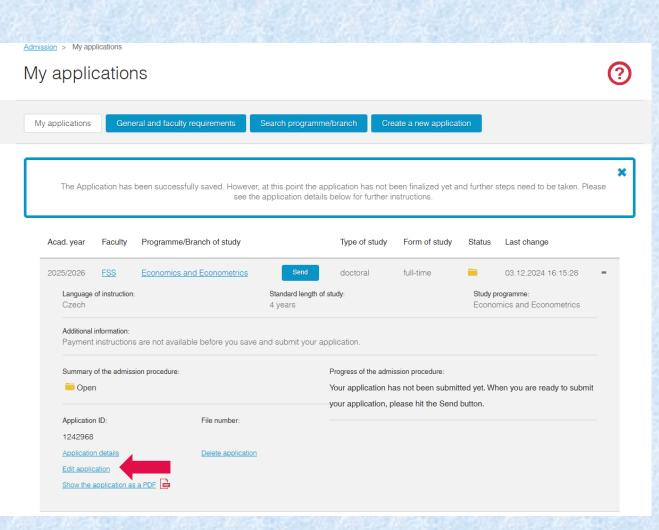
STEP TWO: FILLING THE APPLICATION FORM

- Make sure you read through the additional instructions carefully, as they may contain important information on how to fill in the application form appropriately.
- Fill in and save your
 application you can save
 your application at any time
 and come back repeatedly
 to continue working on it.
- Make sure to fill your address fully and properly. This is the address we will use to send you your visa documents, should you be accepted

Admission	Ente	r the SIS 3						
Admission > My ap My appli		าร						?
My applications	Gen	eral and faculty requirements	Search programme/brar	nch Crea	ate a new applicati	on		
The App	lication has	been successfully saved. Howev see f	rer, at this point the applicat the application details below			d further s	steps need to be taken. Ple	×
Acad. year	Faculty	Programme/Branch of study	Ту	/pe of study	Form of study	Status	Last change	
2025/2026	<u>FSS</u>	Economics and Econometrics	Send do	octoral	full-time	-	03.12.2024 16:15:28	+
To print th	application e applicatio	ation to FSS: do not print out! n in PDF, you need Adobe Reade n/products/acrobat/readstep2.htr		illed yet, you c	an download it her	e:		

FILL OUT THE APPLICATION FORM

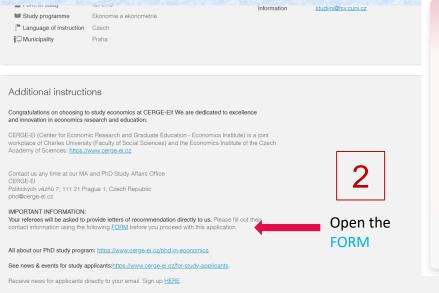
- All fields marked with a blue asterisk must be filled in, and all attachments marked with a blue asterisk must be uploaded.
- Please note attachment names can be indicative only.
- You can upload multiple attachments under one field by hitting the "+" button.
- You can always review the application details when you log into the application system. And you can also edit the open application.

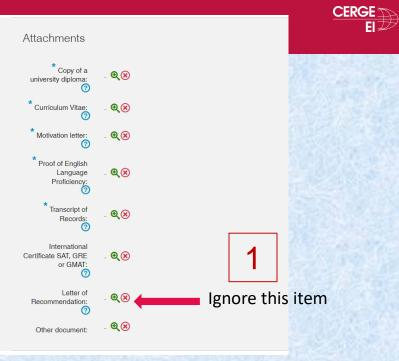


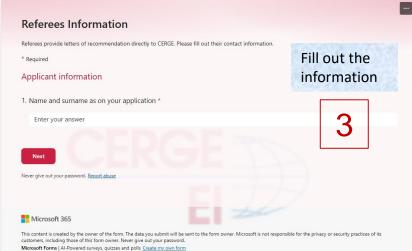


LETTERS OF RECOMMENDATION

- Please ignore *"Letter of Recommendation"* item in the *"Attachements"* section and fill out your referees contact information using an online FORM instead.
- You can access the FORM via link in "Additional instructions" section.
- We will request the letters of recommendation from the referees ourselves.
 Please, take note we disregard second and further resubmissions of the form.







The owner of this form has not provided a privacy statement as to how they will use your response data. Do not provide personal or sensitive information. | Terms of use

In the field Other document please upload attachement where you briefly describe your academic and research interests, including specific areas of economics or related fields you wish to explore during the PhD program. Highlight any key topics, questions, or issues that motivate your research aspirations.

SUBMIT YOUR APPLICATION



STEP THREE: SUBMISSION OF THE APPLICATION

- Once you are ready to submit the application, hit the blue "Send" button. The system will ask you for your confirmation. Be careful; once you confirm the sending of your confirmation, you will no longer be able to make any changes.
- Once the submission is successful, the status will change to "Sent" and you will receive information regarding the payment of the application fee.

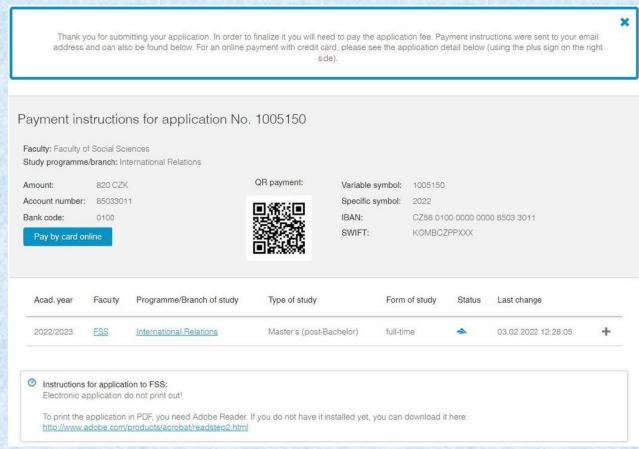
• Be aware the **payment** of the application fee is the final **mandatory step**.

CH Admission		S UNIVERSI	is.cuni.cz says It is impossible to change any da Are you sure to submit your app submitted is invalid.				in the second state of the	Role:
Admission > My ap	plications							
My appli	catior	าร						?
My applications	Gen	eral and faculty requirer	nents Search programm	ne/branch Cre	ate a new applica	tion		
The App	lication has	been successfully save	d. However, at this point the a see the application detail			nd further :	steps need to be taken. Pl	× ease
Acad. year	Faculty	Programme/Branch o	f study	Type of study	Form of study	Status	Last change	
2025/2026	<u>FSS</u>	Economics and Econ	ometrics Send	doctoral	full-time	-	03.12.2024 16:15:28	+
Instruction		ation to FSS:						

STEP FOUR: PAYMENT OF THE APPLICATION FEE

- There are two options to pay the application fee: First online by a credit/debit card or second by bank transfer.
- For the online payment, hit the blue button "Pay by card online." The payment can also be accessed later through the details of your application.

This screenshot is illustrative only. Please, don't get confussed by the different programme.





PAYMENT OF THE APPLICATION FEE IS MANDATORY

- The link will take you directly to a secure online payment portal where you can pay the application fee.
- Once the payment is successful, it will be marked in the details of your application.

Card payment	Safe card payment	Summary of your payment
G Pay	Our card payment Image: Card payment Image: Card payment Does your card permit online payment? Your card number:	Merchant Univerzita Karlova Ovocny Trh 5 110 00 - Praha 1 (CZ) www.fsv.cuni.cz/OT
	Card valid till (month/year): MM / YY Verification code:	Payment number #000250000280535
	Pay	Total 820.00 CZK

Created in cooperation with MasterCard

- For the payment via bank transfer, you should use the instruction listed in the details of your application.
- The specific symbol is the year of the admission process (i.e., 2022 for admissions into the academic year 2022/2023).
- The variable symbol is the number of your application.
- The payment via bank transfer from abroad can take significant time (up to ten days) to reach our bank account and to be paired with your application in our system. Please, follow the instruction thoroughly to enable quick pairing.

Additional information:

Please use the following information when making payment: Amount: 820 CZK Account number: 85033011 Bank code: 0100 Specific symbol: 2022 Variable symbol: 1005150 IBAN: CZ58 0100 0000 0000 8503 3011 When making payment from abroad please ensure to include your application number in payment description. Bank address: Komerční banka a.s., Spálená 51, Praha 1,

PAYMENT OF THE APPLICATION FEE IS MANDATORY

The last step is carried out by our Admissions Team. We formally register your application. You will be able to see this in your application details as "Registered by the International Admissions Office." All applications with this status will be considered. Moreover, you will be notified by email anytime the status of your application changes.

4

This screenshot is illustrative only. Please, don't get confussed by the different programme.

oplications General and faculty requirements		Program	mes/Branches	Life-long educati	on courses	Create	a new application		
cad. year	Faculty	Programme/Branch of study			Type of study	Form of study	Status	Last change	
022/2023	<u>FSS</u>	European Folitics and Society: Havel Joint Master Programme		Progress	Master's (post- Bachelor)	full-time	L	05.01.2022 00:07:11	-
Language English	of instruction:		Standa 2 year	rd length of study: S		E		me: blitics and Society: I Joint Master	
Payment s Y Payn		CZK was processed on 20.01.20	122.						
		ion procedure:			s of the admission proce				
📥 The	application v	vas registered by the Study Dep	artment		oplication has been s application fee payme				
Applicatio	n ID:	File number:			ent state section below				
992394		UKFSV/5873/	2022-1						
Applicatio									
	application as	a PDF							
		admission procedure							
	quests (0)								
Written red									





We wish you good luck with your application!

If you need assistance, you can reach us at: <u>phd@cerge-ei.cz</u>